

"Quality" in Test and Measurement Since 1949

DC Source/Calibrators, Tunable Electronic Filters,
Wideband Power Amplifiers
Precision Phasemeters, Distortion Analyzers
Function Generators, RC Oscillators

# **Model 3988**

# 0.03Hz to 1MHz, Dual Channel Butterworth/Bessel Programmable Filter

Two Channel

Cutoff Frequency Range: 0.03Hz to 1MHz

Attenuation Slope: 48dB/Octave

· Filter Modes: Low-Pass and High-Pass

· Responses: Butterworth and Bessel

· Pre-Filter and Post-Filter Gains

Input Type: Differential and Single-Ended

Amplifier (Filter By-Pass) Mode

GPIB Programmable





# **DESCRIPTION**

The Krohn-Hite Model 3988 Butterworth/Bessel dual channel filter is one of a family of filters carefully designed with the user in mind, providing ease of operation, reliability and price competitiveness.

The 3988 provides a tunable frequency range from 0.03Hz to 1MHz in the low-pass mode and 0.03Hz to 300kHz in the high-pass mode. Both modes are extended down to 0.003Hz with the 002 option. The frequency response characteristic is either maximally flat (Butterworth) for clean filtering in the frequency domain, or linear phase (Bessel) to provide superior pulse filtering.

Each channel of the 3988 is an 8-pole, wide range, low-pass/high-pass filter or an amplifier providing gains to 70dB in 0.1dB steps. The 3988 will accept input signals of æ10V peak at 0dB gain and has selectable ac or dc coupling. Overload detectors are standard and assist the user in detecting input signals or incorrect gain settings. Ninety-nine groups of non-volatile memory for storage of front panel set-ups are stored in battery-backed CMOS which can be recalled with a simple command.

# **BAND-PASS/BAND-REJECT OPERATION**

With the Model 3988, the user can simply connect two channels in series to achieve band-pass operation or two in summed parallel for band-reject operation.

## **APPLICATIONS**

Applications for the 3988 are ultra-sound measurements, random noise testing, sound recording, suppressing interference in audio communications and related fields of medical, geological, geophysical, oceanographic, military and more. All these features and more are backed with the quality Krohn-Hite has provided in filters since 1949.

# **SPECIFICATIONS**

Specifications apply at 25°C, ±5°C.

## **FUNCTIONS (Each Channel)**

Low-pass filter, high-pass filter, voltage gain amplifier.

#### **FILTER MODE**

Type: 8-pole, Butterworth/Bessel.

Attenuation: 48dB/octave.

**Tunable Frequency Range fc:** Low-pass, 0.03Hz to 1MHz; high-pass, 0.03Hz to 300kHz; (option 002, 0.003Hz).

**Frequency Resolution:** 3 digits, 0.1Hz to max fc; 2 digits, 0.03Hz to 0.099Hz; (option 002, 1 digit, 0.003Hz to 0.009Hz; 2 digits, 0.01Hz to 0.099Hz).

**Cutoff Frequency Accuracy:**  $\pm 1\%$ , 0.5Hz to 50kHz;  $\pm 2\%$ , 50.1kHz to max fc;  $\pm 5\%$ , 0.03Hz to 0.5Hz (option 002,  $\pm 5\%$ , 0.003Hz to 0.5Hz).

Relative Gain at fc: -3dB, Butterworth; -12.6dB, Bessel.

High-Pass Bandwidth (0dB Gain): >4MHz.

Stopband Attenuation: >80dB.

**Maximum Input:** ±10V peak at 0dB gain, reduced in proportion to gain setting; ±7V peak for LP, fc >500kHz, fsig >500kHz.

**Pre-Filter Gain:** 0dB, 10dB, 20dB, 30dB, 40dB, 50dB, ±0.2dB.

Post-Filter Gain: 0dB to 20dB in 0.1dB steps, ±0.2dB.

Wideband Noise (2MHz bandwidth detector): 0dB gain,  $<300\mu Vrms$  for fc  $\leq 5kHz$ ,  $<500\mu Vrms$  for fc  $\leq 50kHz$ ,  $\leq 1mVrms$  for fc >50kHz. Max. gain,  $<25\mu Vrms$  RTI.

**Harmonic Distortion:** –80dB at 1kHz. **DC Stability:** Typically ±2mV/°C.

#### **AMPLIFIER MODE**

Bandwidth: >7MHz min. gain; >700kHz max. gain.

**Response:** ±0.1dB typical, ±0.5dB max. **Gain:** 0dB to 70dB in 0.1dB steps, ±0.2dB.

Input (Differential or single-ended +(in phase), -(inverted):

CMRR: >60dB to 10kHz; >50dB to 100kHz.

Sensitivity: 3mV peak with 70dB total gain for 10V

peak output.

Maximum Input: ±10V peak at 0dB gain, reduced in proportion to gain setting.

Impedance: 1 megohm in parallel with 100pf.

Coupling: ac (0.16Hz) or dc.

Maximum DC Component: ±100V in ac coupled

mode.

#### **Output:**

Maximum Voltage (open circuit): ±10V peak.

Maximum Current: ±80mA peak.

Impedance: 50 ohms.

DC Offset: Adjustable to zero volts.

Harmonic Distortion (1V output): -80dB (0.01%) to

10kHz; -60dB (0.1%) to 100kHz.

Wideband Noise (RTI, 2MHz BW detector): 300µVrms min. gain; 25µVrms max. gain.

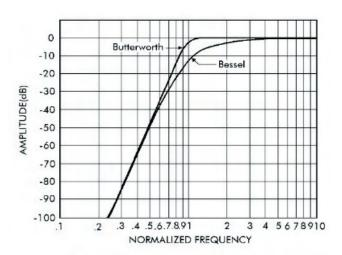
DC Stability (RTI): Typically ±10mV/6C.

## **GENERAL**

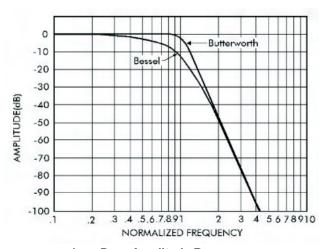
**Crosstalk Between Channels:** –85dB below full scale with input source <50 ohms.

**Low-Pass Phase Match Between Channels:**  $\pm 2^{\circ}$  to 500kHz,  $\pm 5^{\circ}$  to 1MHz.

**High-Pass Phase Match Between Channels:** For fc  $\le 100 \text{kHz}$ ,  $\pm 2^{\circ}$  for fsig  $\le 500 \text{kHz}$ ,  $2^{\circ}$  times fsig/500kHz for



**High-Pass Amplitude Response** 



Low-Pass Amplitude Response

fsig to 2MHz; for fc >100kHz,  $\pm 5^{\circ}$  for fsig  $\leq 500$ kHz,  $5^{\circ}$  times fsig/500kHz for fsig to 2MHz.

Gain Match Between Channels: ±0.2dB max. to 100kHz.

**Switch:** For selection of Input, +(in phase), Differential or –(inverted).

**Memory:** 99 selectable groups; memory is non-volatile battery-backed CMOS.

**Self-Test Diagnostics:** MPU checks unit upon power-up. Display indicates failure mode.

Displays: 7 segment, green, LED; 0.3" high.

**Remote Programming:** IEEE-488.1 interface. Subsets: SH1, AH1, T6, L4, SR1, RL1, PP1, DC1, DT0, C0, E1.

Operating Temperature: 0°C to 50°C.

Isolation to Chassis: ±200Vdc.
Input/Output Connectors: BNC.

Power: 50 watts.

**Dimensions and Weights:** 3.5" (9cm) high, 8.5" (21.8cm) wide, 18" (46.2cm) deep; 12 lbs (5.4kg) net, 14 lbs (6.3kg) shipping.

**Accessories:** 6 foot, 3-terminal line cord, operating manual.

## **OPTIONS**

002: extends low end cutoff to 0.003Hz.

**Rack Mount Kit:** Part No. RK-37, permits installation of the Model 3988 into a standard 19" rack spacing.

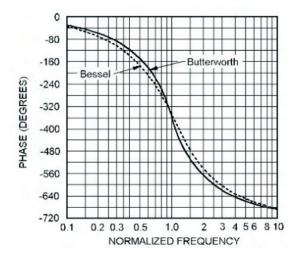
Extended 1 Year Warranty: Part No. EW3988.

## **OPTIONAL ACCESSORIES**

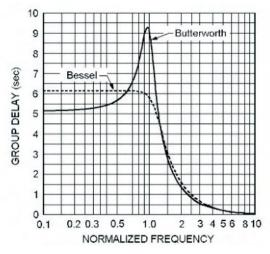
**CAB-010:** GPIB Cable with Connectors, 2-Meters **CAB-011:** GPIB Cable with Connectors, 1-Meters

CAB-025: Cable, BNC, 3ft, Low Noise

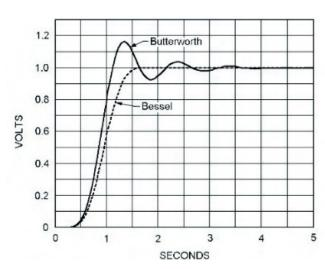
Specifications subject to change without notice.



**Phase Response** 



**Group Delay** 



**Transient Response**