
2000

6½-Digit Multimeter



- 13 built-in measurement functions
- 2000 readings/second at 4½ digits
- Optional scanner cards for multipoint measurements
- IEEE-488 and RS-232 interfaces
- Fluke 8840/42 command set


Ordering Information

2000 6½-Digit DMM 2000/2000-SCAN 6½-Digit DMM/Scanner Combination

Extended warranty, service, and calibration contracts are available.

Accessories Supplied

Instruction Manual and Model 1751 Safety Test Leads



Optional Multiplexer Cards

Creating a self-contained multipoint measurement solution is as simple as plugging a scanner card into the option slot on the 2000's back panel. This approach eliminates the complexities of triggering, timing, and processing issues and helps reduce test time significantly. For applications involving more than 10 measurement points, the 2000 is compatible with Keithley's 7000 Series switch matrices and cards.

Model 2000-SCAN Scanner Card

- Ten analog input channels (2-pole)
- Configurable as 4-pole, 5-channel

Model 2001-SCAN Scanner Card

- · Ten analog input channels
- Two channels of 2-pole high-speed solid-state switching

Model 2001-TCSCAN Thermocouple Scanner Card

- Nine analog input channels
- Built-in temperature reference for thermocouple cold-junction compensation

The Model 2000 6½-digit Multimeter is part of Keithley's family of high performance DMMs. Based on the same high speed, low noise A/D converter technology as the Model 2001 and 2002, the 2000 is a fast, accurate, and highly stable instrument that's as easy to operate as it is to afford. It combines broad measurement ranges with superior accuracy specifications — DC voltage from 100nV to 1kV (with 0.002% 90-day basic accuracy) and DC resistance from $100\mu\Omega$ to $100M\Omega$ (with 0.008% 90-day basic accuracy). Optional switch cards enable multiplexing up to 20 different input signals for multipoint measurement applications.

High Throughput

The 2000 offers exceptional measurement speed at any resolution. At $6\frac{1}{2}$ digits, it delivers 50 triggered rdgs/s over the IEEE-488 bus. At $4\frac{1}{2}$ digits, it can read up to 2000 rdgs/s into its internal 1024 reading buffer, making it an excellent choice for applications where throughput is critical.

For benchtop or stand-alone applications, the 2000 has a front panel design that's simple to understand and easy to use. The 2000 has 13 built-in measurement functions, including DCV, ACV, DCI, ACI, $2W\Omega$, $4W\Omega$, temperature, frequency, period, dB, dBm, continuity measurement, and diode testing. A built-in RS-232 interface connects to a notebook or full-sized PC's serial port to take, store, process, and display measurements automatically.

TestPoint[™] Instrument Driver Libraries and runtime programs are included with the 2000 to simplify IEEE-488.2 and RS-232 program generation. A variety of ready-to-run applications programs are also included. A LabVIEW[™] and LabWindows/CVI library for the 2000 is available.

ACCESSORIES AVAILABLE

_		
20	2000-SCAN	10-Channel, General-Purpose Scanner Card
20	2001-TCSCAN	9-Channel, Thermocouple Scanner Card with built-in cold junction
		9-Channel, Thermocouple Scanner Card v

CABLES/ADAPTERS

7007-1	Shielded IEEE-488 Cable, 1m (3.3 ft)
7007-2	Shielded IEEE-488 Cable, 2m (6.6 ft)
7000.5	DC 222 Cable

RACK MOUNT KITS

4288-1	Single Fixed Rack Mount Kit
4288-2	Dual Fixed Rack Mount Kit

OTHER

KPC-488.2 IEEE-488.2 Interface Card for the ISA Bus
 KPCI-488 IEEE-488 Interface/Controller for the PCI Bus
 KUSB-488 IEEE-488.2 USB-to-GPIB Interface Adapter

1.888.KEITHLEY (U.S. only)

www.keithley.com



SCANNER OPTION 2000-SCAN

GENERAL: 10 channels of 2-pole relay input. All channels configurable to 4-pole.

CAPABILITIES: Multiplex one of ten 2-pole or one of five 4-pole signals into DMM.

INPUTS

Maximum Signal Level:

DC Signals: 110V DC, 1A switched, 30VA maximum (resistive load).

AC Signals: 125V AC rms or 175V AC peak, 100kHz maximum, 1A switched, 62.5VA maximum (resistive load).

Contact Life: >105 operations at maximum signal level; >108 operations cold switching.

Contact Resistance: $< 1\Omega$ at end of contact life.

Actuation Time: 2.5ms maximum on/off.

Contact Potential: $<\pm500$ nV typical per contact, 1μ V max. $<\pm500$ nV typical per contact pair, 1μ V max.

Connector Type: Screw terminal, #22 AWG wire size.

Isolation Between Any Two Terminals: $>10^{9}\Omega$, <75pE.

Isolation Between Any Terminal and Earth: $>10^{\circ}\Omega$, <150 pE. Common Mode Voltage: 350V peak between any terminal and

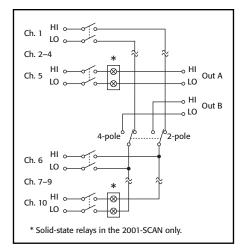
earth.

Maximum Voltage Between Any Two Terminals: 200V peak.


Maximum Voltage Between Any Terminal and Model 2001 Input LO: 200V peak.

ENVIRONMENTAL: Meets all Model 2000 environmental specifi-

DIMENSIONS, WEIGHT: 21mm high \times 72mm wide \times 221mm deep (0.83 in. \times 2.83 in. \times 8.7 in.). Adds 0.4kg (10 oz.).



Scanner Configuration for Models 2000-SCAN and 2001-SCAN





6½-Digit Multimeter

DC Characteristics

CONDITIONS:	OR MED (1 PLC) WITH FILTER OF 10			10 TEST CURRENT			ACCURACY: ±(ppm of reading + ppm of range) (ppm = parts per million) (e.g., 10ppm = 0.001%)			
FUNCTION	RANGE RESOLUTION		RESOLUTION	OR BURDEN INPUT VOLTAGE RESISTANCE		24 HOUR ¹⁴ 23°C ± 1°	90 DAY 23°C ± 5°	1 YEAR 23°C ± 5°	TEMPERATURE COEFFICIENT 0°-18°C & 28°-50°C	
VOLTAGE	100.0000	mV	0.1 μV		> 10 GΩ	30 + 30	40 + 35	50 + 35	2 + 6	
	1.000000	V	1.0 μV		$> 10 \text{ G}\Omega$	15 + 6	25 + 7	30 + 7	2 + 1	
	10.00000	V	10 μV		> 10 GΩ	15 + 4	20 + 5	30 + 5	2 + 1	
	100.0000	V	100 μV		$10~\mathrm{M}\Omega~\pm1\%$	15 + 6	30 + 6	45 + 6	5 + 1	
	1000.000	V 9	1 mV		$10~\text{M}\Omega~\pm1\%$	20 + 6	35 + 6	45 + 6	5 + 1	
RESISTANCE 15	100.0000	Ω	100 μΩ	1 mA		30 + 30	80 + 40	100 + 40	8 + 6	
	1.000000	kΩ	$1~\text{m}\Omega$	1 mA		20 + 6	80 + 10	100 + 10	8 + 1	
	10.00000	$k\Omega$	10 mΩ	100 μA		20 + 6	80 + 10	100 + 10	8 + 1	
	100.0000	kΩ	$100~\text{m}\Omega$	10 μA		20 + 6	80 + 10	100 + 10	8 + 1	
	1.000000	$M\Omega$	1 Ω	10 μA		20 + 6	80 + 10	100 + 10	8 + 1	
	10.00000	MΩ 11, 10	6 10 Ω	700 nA // 10)ΜΩ	150 + 6	200 + 10	400 + 10	70 + 1	
	100.0000	MΩ 11, 10	6 100 Ω	700 nA // 10)ΜΩ	800 + 30	1500 + 30	1500 + 30	385 + 1	
URRENT	10.00000	mA	10 nA	< 0.15 V		60 + 30	300 + 80	500 + 80	50 + 5	
	100.0000	mA	100 nA	< 0.03 V		100 + 300	300 + 800	500 + 800	50 + 50	
	1.000000	A	1 μΑ	< 0.3 V		200 + 30	500 + 80	800 + 80	50 + 5	
	3.00000	A	10 μA	< 1 V		1000 + 15	1200 + 40	1200 + 40	50 + 5	
CONTINUITY 2	W 1 kΩ		100 mΩ	1 mA		40 + 100	100 + 100	120 + 100	8 + 1	
DIODE TEST	3.00000	V	10 μV	1 mA	-	20 + 6	30 + 7	40 + 7	8 + 1	
	10.00000	V	10 μV	$100~\mu A$		20 + 6	30 + 7	40 + 7	8 + 1	
	10.00000	V	10 μV	10 μA		20 + 6	30 + 7	40 + 7	8 + 1	

DC OPERATING CHARACTERISTICS ²				
FUNCTION	DIGITS	READINGS/s	PLCs 8	
DCV (all ranges),	61/2 3, 4	5	10	
DCI (all ranges), and	61/23,7	30	1	
2W Ohms (<10M range)	61/23,5	50	1	
	5½3,5	270	0.1	
	5½5	500	0.1	
	51/25	1000	0.04	
	41/25	2000	0.01	

DC SYSTEM SPEEDS 2, 6

RANGE CHANGE 3: 50/s.

FUNCTION CHANGE 3: 45/s.

AUTORANGE TIME 3, 10: <30ms.

ASCII READINGS TO RS-232 (19.2K BAUD): 55/s.

MAX. INTERNAL TRIGGER RATE: 2000/s.

MAX. EXTERNAL TRIGGER RATE: 400/s.

DC GENERAL

LINEARITY OF 10VDC RANGE: ±(2ppm of reading + 1ppm of range).

DCV, Ω , TEMPERATURE, CONTINUITY, DIODE TEST INPUT PROTECTION: 1000V, all ranges. MAXIMUM 4W Ω LEAD RESISTANCE: 10% of range per lead for 100Ω and $1k\Omega$ ranges; $1k\Omega$ per lead for all other ranges.

DC CURRENT INPUT PROTECTION: 3A, 250V fuse.

SHUNT RESISTOR: 0.1Ω for 3A, 1A and 100mA ranges. 10Ω for 10mA range.

CONTINUITY THRESHOLD: Adjustable 1Ω to 1000Ω .

AUTOZERO OFF ERROR: Add \pm (2ppm of range error + 5 μ V) for <10 minutes and \pm 1°C change.

OVERRANGE: 120% of range except on 1000V, 3A and diode.

SPEED AND NOISE REJECTION

RATE	READINGS/S	DIGITS	RMS NOISE 10V RANGE	NMRR 12	CMRR 13
10 PLC	5	6½	< 1.5 µV	60 dB	140 dB
1 PLC	50	$6^{1/2}$	$< 4 \mu V$	60 dB	140 dB
0.1 PLC	500	5½	$<$ 22 μ V	_	80 dB
0.01 PLC	2000	$4\frac{1}{2}$	< 150 μV	_	80 dB

DC NOTE:

- Add the following to ppm of range accuracy specification based on range: IV and 100V, 2ppm; 100mV, 15ppm; 100Ω, 15ppm; <1MΩ, 2ppm; 10mA and 1A, 2ppm; 100mA, 20ppm.
- 2. Speeds are fooltz operation using factory default operating conditions (*RST). Autorange off, Display off, Trioper delay = 0.
- Speeds include measurement and binary data transfer out the GPIB.
- Auto zero off
- Sample count = 1024, auto zero off.
- Auto zero off, NPLC = 0.01.
- 7. Ohms = 24 readings/second.
- 8. 1 PLC = 16.67ms @ 60Hz, 20ms @ 50Hz/400Hz. The frequency is automatically determined at power up.
- . For signal levels >500V, add 0.02ppm/V uncertainty for the portion exceeding 500V.
- $10. \ Add \ 120ms \ for \ ohms.$
- 11. Must have 10% matching of lead resistance in Input HI and LO.
- 12. For line frequency $\pm 0.1\%$.
- 13. For $1k\Omega$ unbalance in LO lead.
- 14. Relative to calibration accuracy.
- 15. Specifications are for 4-wire ohms. For 2-wire ohms, add 1Ω additional uncertainty.
- 16. For rear inputs, add the following to temperature coefficient "ppm of reading" uncertainty $10M\Omega$ 70 ppm, $100M\Omega$ 385ppm. Operating environment specified for 0°C to 50°C. RH at 35°C.

1.888.KEITHLEY (U.S. only)

www.keithley.com



6½-Digit Multimeter

True RMS AC Voltage and Current Characteristics

			ACCURACY 1: ±(% of reading + % of range), 23°C ±5 °C					
VOLTAGE RANGE	RESOLUTION	CALIBRATION CYCLE	3 Hz- 10 Hz	10 Hz- 20 kHz	20 kHz- 50 kHz	50 kHz– 100 kHz	100 kHz- 300 kHz	
100.0000 mV	0.1 μV							
1.000000 V	$1.0 \mu V$	90 Days	0.35 + 0.03	0.05 + 0.03	0.11 + 0.05	0.60 + 0.08	4 + 0.5	
10.00000 V	$10 \mu V$							
100.0000 V	$100 \mu V$	1 Year	0.35 + 0.03	0.06 + 0.03	0.12 + 0.05	0.60 + 0.08	4 + 0.5	
750.000 V	1 mV							
		TEMPERATURE COEFFICIENT 8	0.035 + 0.003	0.005 + 0.003	0.006 + 0.005	0.01 + 0.006	0.03 + 0.01	
CURRENT RANGE	RESOLUTION	CALIBRATION CYCLE	3 Hz - 10 Hz	10 Hz - 5 kHz				
1.000000 A	1 μΑ	90 Day/1 Year	0.30 + 0.04	0.10 + 0.04	_			
3.00000 A	10 μA	90 Day/1 Year	0.35 + 0.06	0.15 + 0.06	_			
		TEMPERATURE COEFFICIENT 8	0.035 + 0.006	0.015 + 0.006	_			

HIGH CREST FACTOR ADDITIONAL ERROR \pm (% of reading) 7

 CREST FACTOR:
 1-2
 2-3
 3-4
 4-5

 ADDITIONAL ERROR:
 0.05
 0.15
 0.30
 0.40

AC OPERATING CHARACTERISTICS 2

AC OI LIMINIO	CHARACH			
FUNCTION	DIGITS	READINGS/s	RATE	BANDWIDTH
ACV (all ranges), and	61/23	2s/reading	SLOW	3 Hz-300 kHz
ACI (all ranges)	61/23	1.4	MED	30 Hz-300 kHz
	61/24	4.8	MED	30 Hz-300 kHz
	61/23	2.2	FAST	300 Hz-300 kHz
	61/24	35	FAST	300 Hz-300 kHz

ADDITIONAL LOW FREQUENCY ERRORS ±(% of reading)

	SLOW	MED	FASI	
20Hz - 30Hz	0	0.3	_	
30Hz - 50Hz	0	0	_	
50Hz - 100Hz	0	0	1.0	
100Hz - 200Hz	0	0	0.18	
200Hz - 300Hz	0	0	0.10	
> 300Hz	0	0	0	

AC SYSTEM SPEEDS 2, 5

FUNCTION/RANGE CHANGE 6: 4/s.

AUTORANGE TIME: <3s.

ASCII READINGS TO RS-232 (19.2K BAUD) 4: 50/s.

MAX. INTERNAL TRIGGER RATE 4: 300/s.

MAX. EXTERNAL TRIGGER RATE 4: 260/s.

AC GENERAL

INPUT IMPEDANCE: $1M\Omega \pm 2\%$ paralleled by <100pF.

ACV INPUT PROTECTION: 1000Vp.

MAXIMUM DCV: 400V on any ACV range.

ACI INPUT PROTECTION: 3A, 250V fuse.

BURDEN VOLTAGE: 1A Range: < 0.3V rms. 3A Range: < 1V rms.

SHUNT RESISTOR: 0.1Ω on all ACI ranges.

AC CMRR: >70dB with $1k\Omega$ in LO lead.

MAXIMUM CREST FACTOR: 5 at full scale.

VOLT HERTZ PRODUCT: $\leq 8 \times 10^7 \text{ V} \cdot \text{Hz}.$

OVERRANGE: 120% of range except on 750V and 3A ranges.

AC NOTES

- 1. Specifications are for SLOW rate and sinewave inputs >5% of range.
- Speeds are for 60 Hz operation using factory default operating conditions (*RST). Auto zero off, Auto range off, Display off, includes measurement and binary data transfer out the GPIB.
- 3. 0.01% of step settling error. Trigger delay = 400ms.
- Trigger delay = 0.
- 5. DETector:BANDwidth 300, NPLC = 0.01.
- 6. Maximum useful limit with trigger delay = 175ms.
- 7. Applies to non-sinewaves >5Hz.
- 8. Applies to 0° – 18° C and 28° – 50° C.

1.888.KEITHLEY (U.S. only)





6½-Digit Multimeter

Triggering and Memory

READING HOLD SENSITIVITY: $0.01\%,\,0.1\%,\,1\%,\,$ or 10% of reading.

TRIGGER DELAY: 0 to 99 hrs (1ms step size).

EXTERNAL TRIGGER LATENCY: $200\mu s + <300\mu s$ jitter with autozero off, trigger delay = 0. **MEMORY:** 1024 readings.

Math Functions

Rel, Min/Max/Average/StdDev (of stored reading), dB, dBm, Limit Test, %, and mX+b with user defined units displayed.

DBM REFERENCE RESISTANCES: 1 to 9999 Ω in 1Ω increments.

Standard Programming Languages

SCPI (Standard Commands for Programmable Instruments)

Remote Interface

GPIB (IEEE-488.1, IEEE-488.2) and RS-232C.

Frequency and Period Characteristics

ACV RANGE	FREQUENCY RANGE	PERIOD RANGE	GATE TIME	RESOLUTION ±(ppm of reading)	ACCURACY 90 DAY/1 YEAR ±(% of reading)
100 mV	3 Hz	333 ms	1 s (SLOW)	0.333	0.01
to	to	to			
750 V	500 kHz	$2 \mu s$			

Temperature Characteristics

THERMOO	COUPLE ^{2, 3, 4} RANGE	RESOLUTION	90 DAY/1 YEAR (23°C ± 5°C) ACCURACY Relative to Reference Junction		
	−200 to + 760°C	0.001°C	±0.5°C		
K	$-200 \text{ to} + 1372^{\circ}\text{C}$	0.001°C	±0.5°C		
T	-200 to + 400°C	0.001°C	±0.5°C		

TEMPERATURE NOTES

- 1. For temperatures <-100°C, add ± 0.1 °C and >900°C add ± 0.3 °C.
- 2. Temperature can be displayed in °C, K or °F.
- 3. Accuracy based on ITS-90.
- 4. Exclusive of thermocouple error.

GENERAL

POWER SUPPLY: 100V / 120V / 220V / 240V ±10%.

LINE FREQUENCY: 45Hz to 66Hz, automatically sensed at power-up.

POWER CONSUMPTION: 22VA (Model 2000), 25VA (Models 2015, 2015-P, 2016).

VOLT HERTZ PRODUCT: $\leq 8 \times 10^{7} \text{V} \cdot \text{Hz}$.

OPERATING ENVIRONMENT: Specified for 0°C to 50°C. Specified to 80% R.H. at 35°C.

STORAGE ENVIRONMENT: -40° C to 70° C.

WARRANTY: 3 years.

SAFETY: Conforms with European Union Directive 73/23/EEC, EN 610110-1, UL 3111-1.

EMC: Conforms with European Union Directive 89/336/EEC, EN 55011, EN 50082-1, EN 61000-3-2, EN 61000-3-3, FCC part 15 class B.

WARMUP: 1 hour to rated accuracy.

DIMENSIONS:

Rack Mounting: 89mm high \times 213mm wide \times 370mm deep ($3\frac{1}{2}$ in \times 8% in \times 14% in). Bench Configuration (with handle and feet): 104mm high \times 238mm wide \times 370mm deep ($4\frac{1}{2}$ in \times 9% in \times 14% in).

NET WEIGHT: Model 2000: 2.9kg (6.3 lbs.). Models 2015, 2015-P, 2016: 4.2kg (8.8 lbs). SHIPPING WEIGHT: 5kg (11 lbs).



