FIP-400 FIBER INSPECTION PROBE



Highly versatile probe to detect dirty/damaged connectors with unparalleled precision

KEY FEATURES

Easy back-panel connector inspection

Truly rugged and lightweight solution for the field

Image-capture capability for report documentation

Ideal for all types of connectors: APC, UPC, MTP and more

Slim design for easy use in crowded patch panels

Compatible with EXFO test instruments




PEC SHEET

ZOOM IN ON CLARITY

It's a known fact: optical network problems are often caused by dirty and/or damaged connectors. Using a fiber inspection probe to ensure that connectors/ adapters are clean and exempt of any defect is where accurate testing starts.

Thanks to EXFO's FIP-400 Fiber Inspection Probe, checking connectors and other fiber terminations for polish quality and cleanliness has never been easier. Benefit from the best optical resolution in the industry and see scratches and dirt particles as small as 1 μ m. Also, use a USB converter to send image captures to a portable platform or a PC.




Clean connector

Fiber Probe Viewer



Video Inspection Probe



- 1 3.5" TFT LCD screen
- 2 Rechargeable Li-ion battery
- Adjustable brightness
 and contrast
- 4 Probe connector (EXFO type)
- 5 Image capture button
- 6 Focusing device
- 1 Interchangeable tip
- 8 Magnification knob (dual model)

CONNECTOR MAX ANALYSIS SOFTWARE

Automatic pass/fail analysis with multiple-platform flexibility

> Available on the portable FTB-1, FTB-200 and FTB-500 platforms

Save time and money

> Lightning-fast results in seconds through simple one-touch operation

Complete test reports for future referencing

> Stores images and results for record-keeping

Delivering fast pass/fail assessment of connector endfaces, EXFO's ConnectorMax Analysis Software is designed to save both time and money in the field. The industry's first platform-based, automated inspection application, ConnectorMax eliminates guesswork, instead providing clear-cut connector endface analysis.

ConnectorMax enables field technicians to analyze defects and scratches and measure their impact on connector performance. Results are then compared against pre-programmed IEC/IPC standards or user-defined criteria, leading to accurate pass/fail verdicts established right on-site.

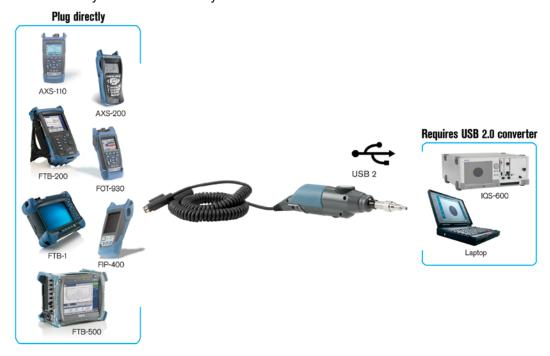
ConnectorMax therefore helps avoid two time- and money-consuming situations: undetected connector defects that force technicians to later return to the site, and unnecessary replacement of connectors whose slight defects are not enough to get a "fail" verdict.



Automatic pass/fail analysis in any FTB platform

THE INDUSTRY'S MOST VERSATILE PROBE

With EXFO's FIP-400, you have the choice-you can either use it with a PC, with one of our test sets or with our lightweight, handheld monitor. Choose the way that works best for you.



APPLICATIONS

Patchcord inspection

- > Compatible with a wide range of connector types
- > Offers great optical performance for patchcord quality assurance
- Use it as a stand-alone unit to perform field applications or with a USB adapter in a manufacturing environment

Patch panel bulkhead inspection

- > Get a clear view of both sides of an interconnection
- Inspect hard-to-reach connectors without stressing adjacent fibers, thanks to the FIP-400's slim design

Single-fiber connector inspection

 Compatible with 1.25 mm and 2.5 mm angled-polished and ultra-polished connectors (APC and UPC)

Multifiber connector inspection

 Compatible with male and female ribbon connectors such as MTP multifiber APC and UPC connectors

Connection inspection through ConnectorMax Analysis Software

- Delivers clear-cut pass/fail verdicts, eliminating guesswork in the field and helping you save time and money
- > Lightning-fast: results in 4 seconds through simple one-touch operation
- > Full test reports for future referencing



Patchcord inspection in a manufacturing environment



Patch panel bulkhead inspection

SPECIFICATIONS						
Video Inspection Probe						
Size (H x W x D)	without tip cap with tip cap	38 mm x 32 mm x 170 mm (1 $\frac{1}{2}$ in x 1 $\frac{1}{4}$ in x 6 $\frac{11}{16}$ in) 38 mm x 32 mm x 200 mm (1 $\frac{1}{2}$ in x 1 $\frac{1}{4}$ in x 7 $\frac{3}{4}$ in)				
Weight		0.2 kg (0.44 lb)				
Resolution		Theoretical $< 2 \mu m$, detection capability $< 1 \mu m$				
Field of view		625 μ m x 464 μ m (low magnification) ^a 412 μ m x 306 μ m (high magnification)				
Light source		Blue LED				
Lighting technique		Coaxial				
Capture button ^b		Present on all models				
Connector		EXFO probe port type (8 pin mini-DIN)				
Focus control		Adjustable on the probe				
Optical magnification	on	Adjustable, low and high (dual model only)				
Fiber Probe View	/er					
Size (H x W x D)		50 mm x 99 mm x 190 mm (1 15/16 in x 3 7/8 in x 7 1/2 in)				
Weight ^c		0.3 kg (0.66 lb)				
LCD screen		3.5 in TFT active matrix (320 x 240 pixels)				
Power		Rechargeable Li-ion battery or AC adapter/charger				
Battery life		3 hours (continuous use)				
Charging time		4 hours				
Connector		EXFO probe port type (8 pin mini-DIN)				
USB Converter		USB 1.1 Model	USB 2.0 Model			
Size (H x W x D)		20 mm x 36 mm x 90 mm (¹³ /16 in x 1 ⁷ /16 in x 3 ⁹ /16 in)	19 mm x 36 mm x 95 mm (¾ in x 1 ⁷ /16 in x 3 ¾ in)			
Connectors		EXFO probe port type (8 pin mini-DIN)/USB				
Capture button		No	Yes			

GENERAL SPECIFICATIONS					
Temperature	operating storage	−10 °C to 50 °C −40 °C to 70 °C			
Relative humidity		0 % to 95 % non-condensing			

ACCESSORIES					
Optional		Standard			
FIPT-BOX	Plastic case divided into various compartments for tips	Video inspection probe (single or dual magnification)			
GP-1001	Rechargeable battery for handheld display	FC-SC tip for bulkhead			
GP-10-073	Soft carrying case for inspection probe, display and accessories	U25M universal patchcord tip for 2.5 mm ferrule			
		Plastic case divided into various compartments for tips			

ORDERING INFORMATION FIP-400-XX-XX Model ■ Extra Adapter Tips d FIP-400-P-SINGLE = Video inspection probe 0 = Without extra FIP-400 tip FIPT-400-LC-K Single magnification FIP-400-P-DUAL = Video inspection probe FIPT-400-25A-K FIPT-400-ADAPTER = Adapter tip Dual magnification FIP-400-D = Handheld display FIPT-400-D4 = D4 tip for bulkhead adapter FIP-400-USB1 = USB1 converter with software, FIPT-400-E2000 = E-2000 tip for bulkhead adapter FIPT-400-E2000-APC = E2000 APC tip for bulkhead adapter compatible with FTB-400 and IQS-500 FIP-400-USB2 = USB2 converter with software for PC e, FIPT-400-FC-SC-A6 = FC and SC angled tip for bulkhead (60 degree) FTB-500 d and IQS-600 FIPT-400-FC-SC-APC = FC APC angled tip for bulkhead adapter FIPT-400-LC = LC tip for bulkhead adapter FIP-400-USB FIPT-400-LC-A6 = LC angled tip for bulkhead adapter (60 degree) FIPT-400-LC-APC = LC/APC tip for bulkhead adapter FIPT-400-LEMO = LEMO tip for bulkhead adapter FIPT-400-LX5-APC = LX.5/APC tip for bulkhead adapter FIPT-400-MTP2 = MTP2 tip for bulkhead adapter (extended, reversible) FIPT-400-MTP2-K = MTP, APC and UPC tips for bulkhead adapter (extended, reversible) FIPT-400-MTPA-TIP = MTPA replaceable nozzle for MTP2 (extended, reversible) FIPT-400-MTPA2 = MTP/APC tip for bulkhead adapter (extended, reversible) FIPT-400-MTP2-TIP = MTP2 replaceable nozzle for MTP2 (extended, reversible) FIPT-400-MU = MU tip for bulkhead adapter $\label{eq:fipt-400-MU-L} FIPT-400-MU-L = MU \ tip \ for \ bulkhead \ adapter \ (extended)$ FIPT-400-ODC-S = ODC Socket (male) tip FIPT-400-ODC-U = ODC Universal Guide tip FIPT-400-ODC-2PIN-P = ODC 2 Pin Plug (female) Guide tip FIPT-400-ODC-4PIN-P = ODC 4 Pin Plug (female) Guide tip FIPT-400-ODC-4PIN-P = ODC 4 Pin Plug (female) Guide tip FIPT-400-ODC-2PIN-P-K = ODC 2 Pin Plug (female) Guide & Universal tip FIPT-400-ODC-4PIN-P-K = ODC 4 Pin Plug (female) Guide & Universal tip FIPT-400-ODC-2&4PIN-P-K = ODC 2 & 4 Pin Plug (female) Guide & Universal tip FIPT-400-SC-APC = SC APC tip for bulkhead adapter FIPT-400-OTAP-APC = OptTap™ bulkhead adapter FIPT-400-OTIP-MT-APC = MT/APC type OptTip™ for male and female connectors FIPT400-OTIP-MT-APC/M = Male adapter tube for FIPT-400-OTIP-MT-APC tip FIPT-400-SC-L = SC tip for bulkhead adapter (extended) FIPT-400-ST = ST tip for bulkhead adapter FIPT-400-U12M = Universal patchcord tip for 1.25 mm ferrule FIPT-400-U12MA = Universal patchcord tip for 1.25mm APC ferrule

FIPT-400-U20M2 = Universal patchcord tip for 2.0 mm ferrule (P4, LEMO)

FIPT-400-U25MA = Universal patchcord tip for 2.5 mm APC ferrule

Notes

- a. Dual model only
- b. Works with USB 2.0 adapter, FOT-930 and FTB-200
- d. FTB-500 minimum Toolbox software requirement: 6.28 or higher

Example: FIP-400-P-SINGLE-FIPT-400-LX5-APC

e. May require USB1 or USB2 depending on user's PC

EXFO Corporate Headquarters > 400 Godin Avenue, Quebec City (Quebec) G1M 2K2 CANADA | Tel.: +1 418 683-0211 | Fax: +1 418 683-2170 | info@EXFO.com

			Toll-free: +1 800 663-3936 (US	Toll-free: +1 800 663-3936 (USA and Canada) www.EXFO.com	
EXFO America	3400 Waterview Parkway, Suite 100	Richardson, TX 75080 USA	Tel.: +1 972 761-9271	Fax: +1 972 761-9067	
EXFO Asia	100 Beach Road, #22-01/03 Shaw Tower	SINGAPORE 189702	Tel.: +65 6333 8241	Fax: +65 6333 8242	
EXFO China	36 North, 3 rd Ring Road East, Dongcheng District Room 1207, Tower C, Global Trade Center	Beijing 100013 P. R. CHINA	Tel.: + 86 10 5825 7755	Fax: +86 10 5825 7722	
EXFO Europe	Omega Enterprise Park, Electron Way	Chandlers Ford, Hampshire S053 4SE ENGLAND	Tel.: +44 23 8024 6810	Fax: +44 23 8024 6801	
EXFO Finland	Elektroniikkatie 2	FI-90590 Oulu, FINLAND	Tel.: +358 (0)403 010 300	Fax: +358 (0)8 564 5203	
EXFO Service Assurance	270 Billerica Road	Chelmsford, MA 01824 USA	Tel.: +1 978 367-5600	Fax: +1 978 367-5700	

EXFO is certified ISO 9001 and attests to the quality of these products. This device complies with Part 15 of the FCC Rules. Operation is subject to the following two conditions: (1) this device may not cause harmful interference, and (2) this device must accept any interference received, including interference that may cause undesired operation. EXFÓ has made every effort to ensure that the information contained in this specification sheet is accurate. However, we accept no responsibility for any errors or omissions, and we reserve the right to modify design, characteristics and products at any time without obligation. Units of measurement in this document conform to SI standards and practices. In addition, all of EXFO's manufactured products are compliant with the European Union's WEEE directive. For more information, please EXFO.com/recycle. Contact EXFO for prices and availability or to obtain the phone number of your local EXFO distributor.

For the most recent version of this spec sheet, please go to the EXFO website at www.EXFO.com/specs

In case of discrepancy, the Web version takes precedence over any printed literature.



