Value / Power

- Programmable Power, Low Cost Cost effective solution for wide range of AC power tests
- 800 VA or 1250 VA Output Power Capable of handling most single phase applications
- Front and Rear Outputs Connect load to front panel outlets or rear panel terminal block for maximum convenience
- 16 Hz to 500 Hz Frequency Range Utility and Avionics applications
- High Peak Current Capability Drives a wide variety of non-linear loads
- Remote Control Option IEEE-488 and RS232C Interface for automated test applications

Compact AC Power

Affordable AC Power Solutions

With European and US outlet sockets to connect the load, the 801RP and 1251RP programmable AC power sources are ideal for a wide variety of applications.

Universal, Power Factor Corrected (PFC) input allows these products to be used anywhere in the world to provide a convenient source of variable utility power for the testing and evaluation of domestic and commercial equipment. All common line voltage and frequency combinations are covered.

In addition, the frequency range covers 500 Hz, making these products ideal for commercial and defense avionics applications.

A built in current measurement function eliminates the need for an external current shunt or transformer. Load current of the UUT (Unit Under Test) can be read directly on the large LCD display to 0.1 A. For additional protection, a current limit function can be set from zero to the maximum current rating.

Easy To Use Controls

Front panel digital rotary encoders are used to set voltage and frequency. These controls have an analog feel, with the precision and reliability of digital circuits. Settings are read directly on the large high contrast LCD displays.

Dual output voltage ranges of 135 Vrms L-N and 270 Vrms L-N, provide maximum current at the required voltage.

The output frequency can be varied from 16 Hz up to 500 Hz to cover both avionics and utility power applications.

IEC 1000-3-2 Test Applications

The low total harmonic distortion of the output makes the 801RP and 1251RP suitable AC sources for IEC 1000-3-2 Current Harmonics pre compliance testing. Loads requiring up to 4.6 Arms at 230 Vrms with peak currents up to 12 A can be tested with the 1251RP while the 801RP can supply up to 3.0 Arms. This covers many loads that fall under the IEC standard.

Program AC Power Worldwide RP Series



Quality Control

For product quality test applications, the 801RP and 1251RP can be used to simulate line conditions found anywhere in the world. This ensures products destined for export will operate as designed.

Avionics Applications

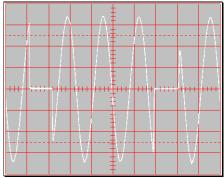
As an affordable and reliable source of 400 Hz AC power, both units are well suited for commercial and defense avionics applications. Both unit can easily be integrated into avionics ATE systems.

Functional Design

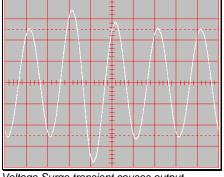
The small form factor and low weight of these units make them convenient to use in a variety of locations. Removable rubber feet protect the work surface if the unit is used in a bench top mode. The 3.5 inch height saves valuable rack space when compared to conventional AC power sources at this power level.

🔊 California Instruments 💳

RP Series- For Easy Transient Programming

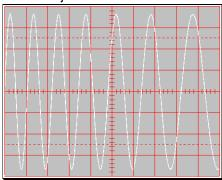


Drop transient causes output voltage to drop to zero for a user specified period. Sub cycle dropouts can be simulated without problem due to the DC coupled output stage of the 801RP and 1251RP

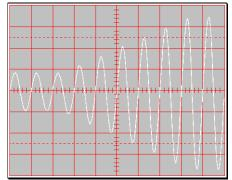


Voltage Surge transient causes output voltage to surge

Adjust current limit value



Frequency Sweep transient causes the output frequency to change at a user specified rate.



Voltage Sweep transient causes output voltage to change at a programmed rate.

Extensive Transient Control¹

With the addition of the remote control interface option, RP Series units are capable of producing transients with a high degree of user programmability. Setting up transient programs is facilitated by a Windows Graphical User Interface program that allows amplitude, frequency and event duration to be programmed from a PC. Time resolution is 1 ms (0.001 sec) with a minimum time interval ranging from 10 to 40 ms, depending on the transient type. Transient programming allows the effects of common line disturbances such as voltage surges, sags, drop-outs and frequency fluctuations on the unit under test to be evaluated.

Remote or Local Operation

For automated test equipment (ATE) applications, the RP Series units can be outfitted with both IEEE-488 and RS232C using the -IF option. A front panel lock out mode is supported on both models if operator interaction with the AC source is not required or desired.

SCPI Protocol Programming Commands

All functions of the 801RP and 1251RP are completely programmable over the IEEE-488 or RS232C bus. For example, the following tasks can be performed over the bus:

- Set voltage to any level
- Change frequency
- Generate 10 ms or longer voltage dropouts
- Measure rms current, voltage and apparent power
- Recall eight complete instrument setups from non-volatile memory with a single SCPI command
- Reset the instrument
- · Lock the front panel to prevent operator interference
- Switch between high and low voltage range
- Turn output on and off

Application Software

Windows 3.1[™] or Windows 95[™] application software is included with the remote control interface option. This easy to use graphical interface program provides complete control over all instrument functions using either the RS232C or IEEE-488 interface. With enhanced capabilities such as data logging to file and Dynamic Data Exchange to other Windows programs, many applications can be addressed without the

need for writing custom code.

E 1251P/RP AC Source	e GUI			_ 🗆 ×
<u>File System Transient I</u>	<u>M</u> easurements <u>H</u> elp			
	19 🖳 ?			
-Front Panel Controls:			Measureme	nts:
⊻otts —	[10)7.0	10	07 V
Freq -		0.0		.1 A
<u>C</u> urLim	· · · · · ·] [9.	1	<u> </u>	18 VA •
Range:	- Output:		Redisters: -	
C 272∨ € 136∨	O Off ⊙ ON	F	 Recall 	1 T Exec.
-Front Panel:	Display:			
Cocked	Curr C Freq		Cali الله Inst	tornia ruments
Ready	No Error	2/27/98	3:36 PM	COM 4

Free Windows[™] Graphical User Interface software included with interface option

California Instruments

Total Customer Satisfaction is the goal of all California Instruments' employees. It is the driving force behind everything we do. This not only affects the product that you purchase from California Instruments, but everything about your interface with the company. Our applications engineers are ready to assist you with your AC power application. With over 35 years of experience designing and building precision AC power supplies, chances are we can meet your needs and exceed your expectations. The same dedication to customer satisfaction you will find in our applications group also permeates our modern manufacturing facility where our products are carefully built. No unit leaves our factory without being thoroughly tested to ensure quality, reliability and conformance to specifications.

CE Mark

The 801RP and 1251RP have been fully tested for compliance with 1997 CE Mark requirements. This allows both AC power sources to be used in the European Economic Community.

CE

Specifications

Parameter		801RP	1251RP	Unit
Controller				
Туре		Program	nmable	
Controls		Digital Er	ncoders	
Readout	Voltage	4 digit LCD		
	Freq. / Current	4 digit		
Non Volatile Setups (with -IF option)		8		
Output				
AC Power		800	1250	VA
Voltage				V (L-N)
High range			0 - 270	
Low range		0 - 1		V (L-N)
Accuracy	@ 50/60 Hz	± 1		% FS
	@ 400 Hz	± 2		% FS
Resolution	Information I Park Management	0.1		V V
Line & Load Regu	lation High V range	± 0		% FS % FS
(combined)	Low V range @ 50/60 Hz	± '		
T.H.D.	@ 50/60 HZ	0.5 ty	pical	% V
Output Noise	(:6	< 0.1 ty		V
Frequency Range	(specifica	tions valid from 45 Hz 16 -		Hz
				 %
Accuracy Resolution	below 100 Hz	± 0.		% Hz
Resolution	above 100 Hz	0.		Hz
Current		I		T IZ
Steady State Curr	ent High V range	3.0	4.6	A rms
Oleady Olale Our	Low V range	6.0	9.2	A rms
Peak Current	High V range	13.8	13.8	A peak
(shorted output)	Low V range	27.6	27.6	A peak
Protection	Lott t laligo	2.10	2.10	, i pourt
Current limit	Mode	Program	nmable	
(Output shut off)	Resolution	0.1		A rms
Over Temperature		V		
Over Voltage				
Input		· · · · · ·		
	Line Voltage ¹ Nominal 2 wire + GND		100 -240	
	imum operating range	85 - 265		V rms
Line Current (fuse		< 15		A rms
Line Frequency	,	47 -	63	Hz
Holdup Time		20)	ms
Power Factor		> 0.95 t	typical	
Isolation	Input to Chassis	135	50	V
	Input to Output	220	00	V
Measurements				
Current	Range	0.0 -		A rms
	Accuracy	± 0	.2	A rms
	Resolution	0.1		А
Voltage	Range	0 - 278		V
	Resolution	1 (below 250 V)		V
Remote Control Opti				
Interface types	option -IF	RS232C		
		IEEE-488		4
	IEEE-488 Address		0 - 31	
IEEE Functions		SH1, AH1, T6, L3, RL2		_
RS232C settings		9600,8,n,1		4
Command Langua		SC		
Physical Regulatory				
Regulatory Dimensions		CE 3.5 x 16		inches
DIMENSIONS	HxWxD	3.5 x 16		inches
Maight (not)	HxWxD	89 x 427		mm lbs / kg
Weight (net) Vibration and Sho	ck	34 / 15.4 Designed to meet NSTA-1A		IDS / KY
Temperature	Operating	0 to		°C
remperature	Storage	- 40 to		°C
	olorage	1250 VA output on r		

¹ 120 Vrms minimum line input required for full 1250 VA output on model 1251RP. Note: Specifications shown are valid over an ambient temperature range of 25°±5°C.

Remote Control Option

The RP Series can be ordered with a combined RS232C and IEEE-488 remote control interface option. A Windows 3.1[™] Graphical User Interface (GUI) program is included with either option for PC control applications.

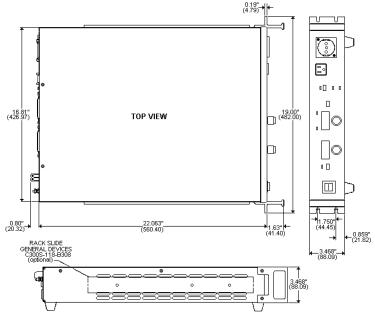
Ordering Information

Models:

Options	
1251RP	source 1250 VA rack-mount AC Source
801RP	800 VA rack-mount AC

-IF	IEEE-488 and RS232C
	Interface
-ISS	International Socket Strip
-ISR	Rack mounted ISS
-L22	Locking knobs
-RI	Remote Inhibit Input
-RMS	Rack Slides (P/N 210367)

RP Series Dimension drawing



Line Cord Options:

Country	Order	
Continental Europe	PC1	
Australia / New Zealand	PC2	
UK / Ireland etc.	PC3	
Denmark	PC4	
India	PC5	
Israel	PC6	
Italy	PC7	
North America*	PC8	
Switzerland	PC9	
Japan	PC10	

* One North American Line cord is included. Optional line cords are straight, adding about 1 inch of depth to unit.

Supplied with:

- North American Line Power Cord
- USA and European line output mating connector
- Instruction Manual
- Windows[™] Graphical User Interface and RS232C cable (with -IF option)

Portable AC Sources



For mobile or bench top applications, 1000 VA portable AC power sources are available as well. The 1001P offers similar capabilities as the 801RP at an increased power level. For applications that only require fixed voltage and frequency settings, the 1001WP frequency converter provides push button selection of nominal 50 or 60 Hz and 100V, 115V, 220V, 230V and 240 V settings. Refer to P and WP Series data sheet for details.

Customer Support

For technical support and service, or to discuss your AC power application needs, contact California Instruments Corp. or your local representative.

Ordering Information

Terms: Net 30 days on approved credit **F.O.B:** Factory San Diego, CA **Shipment:** Freight collect.

Contact California Instruments: Toll-Free: 800-4AC-POWER 800-422-7693 FAX: 858-677-0940 Web page: http://www.calinst.com Email: sales@calinst.com

M California Instruments

9689 Towne Centre Drive, San Diego CA, 92121-1964 ©Copyright 1997, California Instruments Corp. Specifications

92121-1964 (858) 677-9040 Specifications subject to change without notice