/Inritsu

Optical Power Meter

ML910B



The Dual-Input Optical Power Meter With a Large Memory

The ML910B optical power meter provides two independent channels and advanced functions, enabling a variety of sophisticated optical-power measurements. Seven types of optical sensors are available to suit a variety of applications — any two can be connected as required.

The two channels are completely independent, and have separate displays, providing the same versatility that previously required two meters. Processing between channels is also possible. If a feed-through sensor is used, fluctuations in the output level of the optical source can be canceled, enabling exceptionally precise relative measurements with a resolution down to 0.001 dB.

Wavelengths from 0.38 to 1.8 μm can be measured, with sensitivity down to -90 dBm at 1.3 μm . The optical sensors have a built-in ability to respond to any wavelength in their specified range, so direct readout of the absolute optical power is possible simply by specifying the wavelength. A simple change in connections permits uncompensated measurements as well.

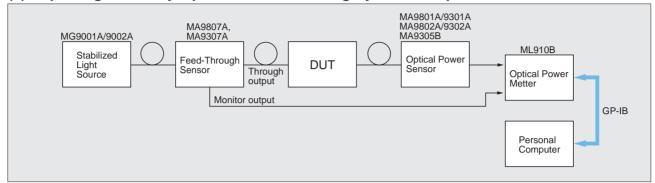
The data-storage function of the ML910B enables up to 3,000 measured values to be stored at the touch of a button, which greatly simplifies work in the field. An internal display calibration circuit is also provided, boosting overall reliability.

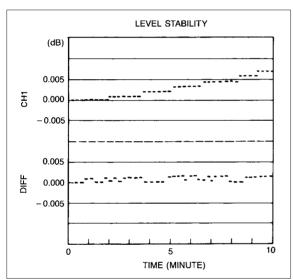
Features

- Two input channels with simultaneous data display
- Relative measurements with a resolution of 0.001 dB
- Feed-through sensor permits highly stable opticalloss measurements
- -90 dBm measurement sensitivity at 1.3 μm
- Wavelength selection function enables direct readout of absolute optical power
- Relative data recall allows a full range of relative functions
- Auxillary analog display using bar graph
- External control of averaging via GP-IB

Application Example

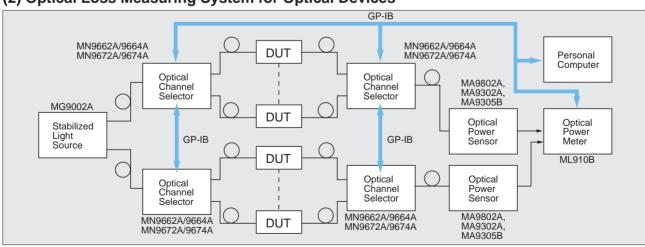
(1) Super-High-Stability Optical Loss Measuring System Setup





Super-High Sensitivity Optical Loss Measuring System Even stable light sources such as LEDs are subject to fluctuations in output level (0.02 dB per minute for LEDs used by Anritsu) that limit the accuracy of optical loss measurements to about 0.05 dB. The feed-through sensor configuration shown above cancels the effect of these fluctuations. The ML910B, set to the DIFF mode, displays the difference between reference and measured values (CH1—CH2), to provide a measurement resolution of 0.001 dB. By connecting the ML910B to the Personal Technical Computer, these measurements can be performed automatically. The graph on the left produced by this automated configuration, shows typical measurement results.


(2) Optical Loss Measuring System for Optical Devices



Configuration of Optical Power Measuring System Using Multi Channel Selectors

The configuration shown above permits the optical power or optical loss of multiple devices to be measured simultaneously. The two independent

channels and interchannel data processing functions of the ML910B let you configure simple, powerful and compact multichannel systems, whose functions can be automated by adding a personal computer.



1POWER:

Turns power on and off

2LOCAL:

Releases remote control

3LIGHIT:

Back lights LCD

4BLANKING:

Used when least-significant digit display unnecessary

6BAR GRAPH:

For monitoring

6 POWER DISPLAY:

Displays measurement value and unit

7 INPUT CONNECTOR:

For connecting optical sensor

adBm/W:

Switches between display in dBm and watts

9OFFSET:

Allows automatic offset adjustment of zero point

00dB (REL):

When pressed, establishes reference value and displays difference between reference and measured values.

REL RECALL:

With SHIFT, recalls reference for 0 dB (REL)

MAVERAGE:

Pressing AVERAGE key averages internally averaged date a further 10 times

@RANGE HOLD:

Fixes measuring range

@DIFE

Display level difference (dB) between CH 1 and CH 2 on CH 1

MEM STORE:

Memorizes data (in dBm)

MEM RECALL:

With SHIFT. for checking data containned in memory

15 MEM CLEAR:

Erases newest data

ALL CLEAR:

With SHIFT, clears all data

16 MEASURE:

Changes SETTING/MEMORY mode to MEASURE

WAVELENGTH:

Sets wavelength

CAL FACTOR:

With SHIFT, for inputting correction value

13SETTING KEY:


Sets calibration factor and wavelength

(9)SHIFT:

Changes modes of: MEM RECALL, CAL FACTOR, REL RECALL, ALL CLEAR Active only when key lamp lit

@CHANNEL SELECT:

Selects CH 1, CH 2 or both CH 1, 2



1 GP-IB CONNECTOR:

2FUSE:

AC power supply fuse

3DC LEVEL CAL:

Used to calibrate optical power indication

4 RECORDER OUTPUT:

1 V full-scale linear analog output proportional to power level in watts

5 EARTH TERMINAL: Grounds equipment

6DC POWER INPUT:

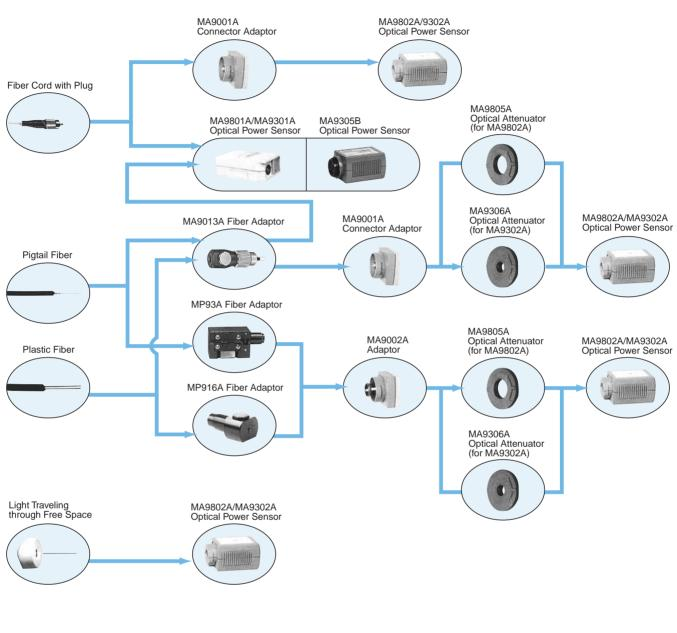
For operation on DC power source (+10.5 to +15 V)

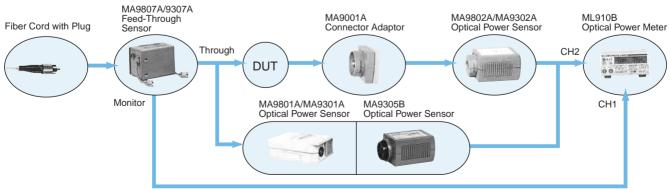
7FUSE:

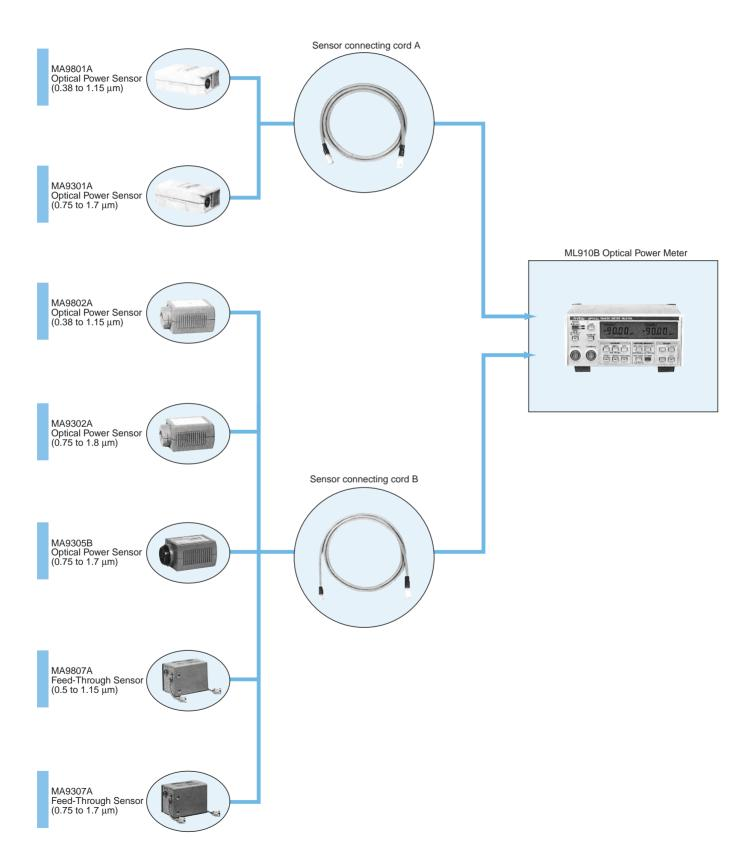
DC power supply fuse

- 3 AC/DC CHANGEOVER SWITCH: Sets equipment for AC or DC power supply
- **9AC POWER INPUT:**

For operation on AC power source







Specifications

	Display	Selection among watts/dBm/dB (REL), 4-digit digital display of two signals,bar graph								
Indicator (Main frame)	Calibration coefficient	Front-panel adjustment								
	Recorder output	Proportional to indicated power with 1 V corresponding to full scale, and 0.316 V to-5dB, in each range								
	Relative value display	Digital 4 digits								
	internal averaging*1	2 to 10 times (10 times at power on)								
	Averaging	ON/OFF switchable								
=	Dimensions snd mass	88H × 213M × 250D mm, <3 kg								
	Model	MA9801A	MA9301A	MA9802A	MA9302A	MA9807A Feed-through sensor	MA9307A Feed-through sensor	MA9305B		
	Wavelength range (μm)	0.38 to 1.15	0.75 to 1.7	0.38 to 1.15	0.75 to 1.8	0.5 to 1.15	0.75 to 1.7	0.75 to 1.7		
-	Element	Si photodiode	InGaAs photodiode	Si photodiode	Ge photodiode			GaAs todiode		
Sensor	Active area diameter	_	_	9.5 mm	5 mm	_	_	_		
	Insertion loss	_	-	_	_	≤10 dB ^{*2}	≤10 dB *² ≤25 dB *³	_		
	input type	FC connector*4		Direct to photodiode		FC connector*4		Connector adapter*4		
	Dimentions and mass	$42\text{H}\times61\text{W}\times110\text{D}$ mm, $<\!700\text{ g}$		31H \times 40W \times 62D mm, <400 g		45H × 37W × 66D mm, <400 g		31H × 40W × 65D mm, <400 g		
Overall	Power measuring range	–90 to 0 dBm (at 0.85 μm) 1 pW to 1 mW	–90 to 0dBm (at 1.3 μm) 1 pW to 1 mW	-65 to + 20 dBm* (at 0.85 μm) 0.3 nW to 0.1 W	-40 to + 20 dBm ⁵ (at 1.3 µm) 100 nW to 0.1 W	-65 to + 10 dBm ^{*6} (at 0.85 μm) 0.3 nW to 10 mW	-60 to +3 dBm ^{*6} (at 1.3 μm) 1 nW to 2 mW	-70 to +3 dBm (at 1.3 μm) 0.1 nW to 2 mW		
	Accuracy	±5% (0.85 μm, –23 dBm)	±5% (1.3 μm, –23 dBm)	±5% (0.85 μm, –23 dBm)	±5% (1.3 μm, –23 dBm)	_	_	±5% (1.3 µm, –23 dBm)		
	Resolution	Watts display: 0.1 to 1%; dBm display: 0.01 dB; dB (REL) DIFF display: 0.001 dB								
	Ambient temperature rated range of use	0° to 45°C								
	Power	85 to 250 Vac, 50/60 Hz, <20 VA; 10.5 to 15 Vdc external power source								
	EMC	EN61326: 19	EN61326: 1997/A1: 1998 (Class A), EN61000-3-2: 1995/A2: 1998 (Class D), EN61326: 1997/A1: 1998 (Annex A)							
	LVD		EN61010-1: 1993/A2: 1995 (Installation Category II, Pollution degree 2)							
		all and the stand of the ODID								

Optical Power Measuring Range

_		3 - 3-						
	Optical Sensor	Wavelength (μm)	Optical Power Measuring Range (dBm)					
Indicator			-90 -80 -70 -60 -50 -40 -30 -20 -10 0 +10 +20 					
	MA9801A	0.38~1.15						
	MA9802A	0.36~1.13	*					
ML910B	MA9301A	0.75~1.7						
	MA9305B	0.75~1.7						
	MA9302A	0.75~1.8	- *					

^{*:} When used with Optical Attenuator (MA9805A/9306A)

^{*1:} Averaging can be externally set via GP-IB.
*2: GI fider (50/125 μm, NA0.2; input and output)
*3: GI fider (50/125 μm, NA0.2) input, SM fider (10/125 μm, NA0.1) output (1.3 μm)
*4: The standard optical connector is the FC type; consult us if you need a modification.
*5: Using MA9805A or MA9306A Optical Attenuator (sold separately)
*6: Input optical power to sensor

Ordering Information

Please specify model/order number, name and quantity when ordering.

Model / Order number	Name		Remarks		
ML910B	Main frame Optical Power Meter				
	Standard accessories				
J0313	Sensor Connecting Cord A, 2 m*1:	1 pc	With 20-pole connector		
J0314	Sensor Connecting Cord B, 2 m ^{*2} :	1 pc	With 12-pole connector		
F0000	Power cord, 2.5 m:	1 pc	T440=01/		
F0008	Fuse, 1 A:	2 pcs	T1A250V		
F0045	Fuse, 2 A:	1 pc	MF51NN250V2ADC01		
W0019CE	ML910B Instruction Manuai:	1 copy			
	Optical sensors				
MA9801A	Optical Power Sensor		0.38 to 1.15 μm, -90 to 0 dBm		
MA9301A	Optical Power Sensor		0.75 to 1.7 μm, -90 to 0 dBm		
MA9802A	Optical Power Sensor		0.38 to 1.15 μm, -65 to +10 dBm		
MA9302A	Optical Power Sensor		0.75 to 1.8 μm, -40 to +10 dBm		
MA9807A	Feed-Through Power Sensor		0.5 to 1.15 μm, -65 to +10 dBm, for optical fiber		
MA9307A	Feed-Through Power Sensor		0.75 to 1.7 μm, -60 to +3 dBm, for optical fiber		
MA9305B	Optical Power Sensor		0.75 to 1.7 μm, -60 to +3 dBm		
BAAAAAA	Optical accessories		FO ((MACCOCA MACCOCA		
MA9001A MA9001A-21	Connector Adaptor with FC-type Connector Connector Adaptor with D4-type Connector		FC-type, for MA9802A or MA9302A		
MA9001A-21 MA9013A	Fiber Adaptor with FC-type Plug		D4 type , for MA9802A or MA9302A With FC ³ type plug, for fibers with 125 μm clad dia.		
IVIASUTSA	Tibel Adaptol With 1 C-type Flug		0.3 to 1 mm jacket dia.		
MA9013A-21	Fiber Adaptor with D4-type Plug		With D4-type plug, for fibers with 125 μm clad dia.		
			0.3 to 1 mm jacket dia.		
MA9002A	Adaptor		For MA9802A or MA9302A (fits to the MP93A)		
MP93A	Fiber Adaptor		For fibers with clad diameters of less than 150 μm		
			0.8 to 1.0 mm jacket dia.		
MA9805A	Optical Attenuator		Used with MA9802A (attenuation: 10 dB)		
MA9306A	Optical Attenuator		Used with MA9302A (attenuation: 10 dB)		
MA9005A-21	Protective Connector Adaptor		D4-type, for MA9305B		
J0377	Sensor Connecting Cord E		For MA912A/B Optical Power Sensor		
B0268	Front Cover				
J0007	GPIB Cable, 1 m				
J0008	GPIB Cable, 2 m				

 ^{*1} Sensor connecting cord A: for MA9801A or MA9301A
 *2 Sensor connecting cord B: for MA9802A, MA9302A, MA9807A, MA9307A and MA9305B
 *3 FC-type to D4-type optical connector modification: specify option 21.



⁄ınritsu

ANRITSU CORPORATION MEASUREMENT SOLUTIONS

5-10-27, Minamiazabu, Minato-ku, Tokyo 106-8570, Japan Phone: +81-3-3446-1111

Telex: J34372 Fax: +81-3-3442-0235

• U.S.A.

ANRITSU COMPANY

North American Region Headquarters

1155 East Collins Blvd., Richardson, Tx 75081, U.S.A. Toll Free: 1-800-ANRITSU (267-4878) Phone: +1-972-644-1777 Fax: +1-972-671-1877

Canada

ANRITSU ELECTRONICS LTD.

Unit 102, 215 Stafford Road West Nepean, Ontario K2H 9C1, Canada Phone: +1-613-828-4090 Fax: +1-613-828-5400

Brasil

ANRITSU ELETRÔNICA LTDA.

Praia de Botafogo 440, Sala 2401 CEP 22250-040, Rio de Janeiro, RJ, Brasil Phone: +55-21-5276922 Fax: +55-21-537-1456

• U.K.

ANRITSU LTD.

200 Capability Green, Luton, Bedfordshire LU1 3LU, U.K. Phone: +44-1582-433200 Fax: +44-1582-731303

Germany

ANRITSU GmbH

Grafenberger Allee 54-56, 40237 Düsseldorf, Germany Phone: +49-211-96855-0 Fax: +49-211-96855-55

France

ANRITSU S.A. 9, Avenue du Québec Z.A. de Courtabœuf 91951 Les Ulis Cedex, France Phone: +33-1-60-92-15-50 Fax: +33-1-64-46-10-65

Italy

ANRITSU S.p.A.

Via Elio Vittorini, 129, 00144 Roma EUR, Italy Phone: +39-06-509-9711 Fax: +39-06-502-24-25

Sweden

ANRITSU AB

Botvid Center, Fittja Backe 1-3 145 84 Stockholm, Sweden

Phone: +46-853470700 Fax: +46-853470730

Spain

ANRITSU ELECTRÓNICA, S.A.

Europa Empresarial Edificio Londres, Planta 1, Oficina 6 C/ Playa de Liencres, 2 28230 Las Rozas. Madrid, Spain

Phone: +34-91-6404460 Fax: +34-91-6404461

• Singapore ANRITSU PTE LTD. 10, Hoe Chiang Road #07-01/02, Keppel Towers, Singapore 089315

Phone: +65-282-2400 Fax: +65-282-2533

Hong Kong

ANRITSU COMPANY LTD.

Suite 719, 7/F., Chinachem Golden Plaza, 77 Mody Road, Tsimshatsui East, Kowloon, Hong Kong, China Phone: +852-2301-4980 Fax: +852-2301-3545

Korea

ANRITSU CORPORATION

14F Hyun Juk Bldg. 832-41, Yeoksam-dong, Kangnam-ku, Seoul, Korea Phone: +82-2-553-6603 Fax: +82-2-553-6604~5

Australia

ANRITSU PTY LTD.

Unit 3/170 Forster Road Mt. Waverley, Victoria, 3149, Australia Phone: +61-3-9558-8177

Fax: +61-3-9558-8255 • Taiwan

ANRITSU COMPANY INC.

6F, 96, Sec. 3, Chien Kou North Rd. Taipei, Taiwan Phone: +886-2-2515-6050 Fax: +886-2-2509-5519