Agilent N9330A Handheld Cable and Antenna Tester

25 MHz - 4.0 GHz Technical Overview





Your perfect solution for today's communications network cable and antenna tester



Ensure the reliability of your cable and antenna system



Today, the increasing range of wireless applications provides end users on the move with faster and more diverse services.

Broadband mobile data and telephony are now becoming ubiquitous, with coverage in most urban and many rural areas.

The number of base stations (BTS) needing fast, efficient installation continues to grow. Moreover, the vast numbers of existing installed base stations need periodic maintenance and, from time to time, trouble shooting and repair.

N9330A Applications

- Wireless service providers: base station cable & antenna system I&M
- Aerospace and defense: radio and radar cable & antenna system I&M
- Broadcasting and radio links: cable & antenna system I&M
- Utilities, emergency and security services
- Contractors for all the above

Whether you do your own maintenance, test or rely on third-party contractors, you know that well-maintained antenna networks and cable help ensure:

- · Better voice and data quality
- · Fewer dropped calls
- · Less dropped links

Consequently, an efficient and effective cable and antenna tester is now an essential basic test tool for use by network engineers and technicians during wireless network installation and maintenance.

- New site installation and deployment
- · Routine maintenance
- · Trouble shooting

Verify performance and trouble-shoot base station cable and antenna systems: test wide band or narrow band from 25MHz to 4GHz:

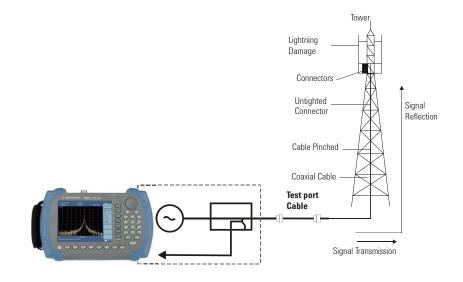
Key measurement

Frequency domain

- · Return loss vs. Frequency
- VSWR vs. Frequency
- · Cable loss test

Distance to fault (DTF)

- · Return loss vs. Distance
- VSWR vs. Distance



Early identification of potential problems

Deteriorating cable and antenna conditions, such as a loose or corroded connector, a pinched or restricted cable, or damaged lightning arrestors cause minor RF impedance changes. These result in poor VSWR, power loss and antenna bandwidth drift.

Early identification of potential problems

Distance-To-Fault testing uses frequency domain reflectrometry (FDR) techniques that readily identify theses slight changes in RF impedance. Therefore, routine DTF tests as part of a preventative maintenance plan help identify these potential problems allowing timely correction before they make costly repairs necessary.

With it's fast startup time, technicians are ready to test in seconds.

It's small lightweight size is easy to handle and stands up to rough field use and all weather conditions. Due to it's fast startup time and measurement speed the Agilent N9330A let's your technicians evaluate one of the primary trouble spots in a matter of minutes.

Alternatively, perhaps you are expanding or newly installing such services to meet enduser demand for total geographic coverage and service availability.

Whatever your test circumstances, you most likely define your test targets as the number of sites tested per day by your technicians consequently you'll appreciate speed is important; adequate data stored to permit confident post-test analysis.

You will find the Agilent N9330A tester useful and reliable, whether you are relying on the rapid installation of a new cellular network infrastructure, 2-way radio communication system or working in rugged field environments on any type of communication system.



Easier operation

N9330A optimized usability:

- Long battery life
- Modern USB connectivity
- Sunlight-viewable LCD
- Multi-language UI
- Rugged design for field use

A fast job, well done

As a busy technician, you demand fast tester setup, fast calibration, and a straightforward, repeatable test procedure.

That's what an Agilent N9330A tester gives you.

- USB memory stick support
- USB connectivity for PC software
- Fast startup time
- Auto calibration
- Test set-up recall
- More direct-access hard keys
- Rapid cursor control and marker movement using scroll knob
- Easy data storage
- Customized, unmistakably named data files and auto-sequential file naming
- Comprehensive results saved in a an easy-to-use format
- Auto pass/fail test comparisons

The Agilent N9330A is so easy to use, it minimizes the need for training. Technicians will get up to speed fast - and get their work done quickly every day.



Well organized front-panel with more hard buttons and function keys for faster access to essential test functions.

You will discover that the combination of hardkeys and softkeys provide an intuitive interface for all measurements.

You'll discover we have made more of your most-used functions conveniently selectable, directly via the large, front-panel keys without you having to search through successive screen menus.

We know that working through many layers of soft keys and screen menu selections can be tedious and time consuming.

Furthermore, the front-panel knob provides a simple scroll function, allowing rapid cursor movement to access data points across scan displays, or data entries.

Powerful functions:

- Smart and fast electronic calibrator
- Powerful post analysis PC software

Smart, fast calibration

At the start of any new test setup, a threestep calibration is necessary, using an open, a short, and a calibrated test load.

The most accurate calibration method is to use an optional special 'T-combo' open/ short/load. This avoids the need to bring 3 separate calibrators, and makes for easy use in the field.



'T-combo' open/short/50 ohm load



N9330A-203 Electronic calibrator

For fastest and automatic calibration, you can also choose the N9330A-203 electronic calibrator, simply connect the electronic calibrator and use electronic calibration.

Use sensible archive file names related to each site tested

The N9330A offers you the opportunity to use meaningful names for your stored data: names that you customize and relate to your site.

You no longer have to tolerate anonymous file names with no linkage to your site. It is easy to recognise and recall archived data files without the need for cross-referencing.

The Agilent N9330A provides convenience by also allowing the tester to save sequential file names as you store successive files.



Fast export of data via USB interface

Powerful PC based post analysis software

Effective cable and antenna testing is more than just making measurements.

To improve the effectiveness of data analysis, Agilent provides a powerful PC based post-analysis tool. This software tool is standard with every Agilent N9330A, which provides trace analysis, trace comparison, customized reports and data file management.

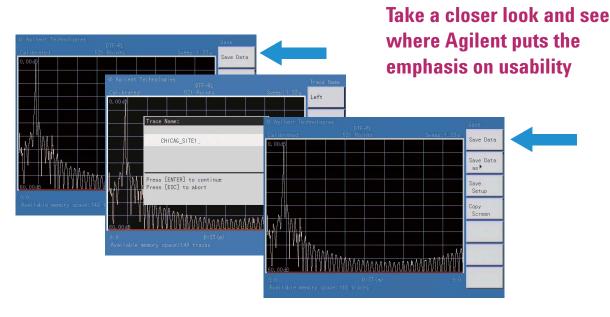
The USB connection permits easy connection to a PC for fast data export.

Store data and setup configuration

Data storage is large enough for even the largest of site test plans and procedures. For fast instrument set up, just select any of the 15 stored configurations from the internal memory.

When you take the tester out into the field, and have a large number of sites and installations to check, you need sufficient storage capacity for previous, historic data. The internal memory also stores up to 200 traces, and you can save screen shots.

For unlimited file storage, simply use a USB memory stick for external storage.




Pressing the front panel "Save" function key displays the soft key, "Save DATA as". This then allows you to enter an appropriate file name.

Subsequently, press the "Save DATA" soft key, each new file name automatically increments, as in example:
CHICAG SITE2, CHICAG SITE3,...

Agilent Technologies N9330A Handheld Cable and Antenna Tester



Agilent Technologies N9330A Handheld Cable and Antenna Tester



Agilent reliable field use

Testing in the field means that you must often transport the tester to remote locations and work in the open: sometimes carrying it up towers, or possibly working in small, cramped buildings with no direct access to AC power on site.

What is more, it is likely that you will have to test:

- under outside temperature extremes
- · in bright sunlight
- · or in poor weather conditions

None of these provides the best operating environment for precision electronic test equipment.

Yet, you will find that Agilent has designed the N9330A cable and antenna tester for all weather conditions.



Outstanding display technology provides superior performance under the most demanding lighting conditions

Carry-case options provide safe, comfortable transport

A soft carrying case which is a standard configuration provides added protection for the tester when you take it on site. This case has convenient shoulder straps, leaving the hands free for carrying other tools and equipment, or for safe climbing of access towers and gangways.



For further protection of the tester when transporting it in more harsh environments, or loading it in the back of a truck, an optional hard transit case is available.

The tester itself has a strong hand strap to help with portability when carried without the case.

See scans clearly in the sunlight

On site, in field test situations, you may have to contend with bright sunlight.

To avoid these problems and enable easier, more accurate readings, we equip each N9330A with a larger, transflective color LCD display. The transflective display ensure clear reading in bright lighting.

The transflective display technology uses very small amounts of electric power, important for power conservation in battery-powered electronic devices.

You can be sure that that N9330A will continue to give excellent performance under the severest of conditions, wherever you use it and in extreme environments.

Low-cost, with Agilent worldwide support

Superior battery performance

There is often no convenient conventional AC power line connection available at remote BTS or antenna sites. Earlier battery technology used in some portable testers allowed only limited tester operating time before needing recharging.

Based on customer inputs, Agilent understands that good battery life is essential for remote, on-site testing.

Your Agilent N9330A incorporates advanced battery pack technology with additional intelligent charging technology, providing you with up to four hours of continuous use. When extended operation is necessary, you simply switch batteries which only takes seconds.

The long-life lithium-ion batteries essentially have no 'memory', which is an important improvement over earlier battery types.

Additionally, to maximise useful instrument test time when on site, each tester incorporates smart power management to help conserve battery power.

Worldwide service support

Of course, when you buy an Agilent tester, you are confident that should you need it you have the best worldwide support.



The Agilent N9330A Cable and Antenna Tester - One of Agilent Technologies' new test instruments in the compact, low-cost series

N9330A Handheld Cable and Antenna Tester Specifications

Test functions		Return loss SWR Cable loss Distance-to-fault(DTF)
Frequency Range		25 MHz to 4.0 GHz
Frequency Resolution:		100 KHz
Output Power:		0~-20 dBm
Measurement Speed:		<2 second / screen (full span,521 data point) (CW sweep mode)(3.0ms/data point,typically)
Number of Data Points:		(maximun): 521(selectable 521,261,131)
Return Loss:	Range: Accuracy: D: RL: Resolution:	0.00 to 60.00dB $ A=20\times log10(1.1+10^{(-l0-RL)/20)} +0.016\times 10^{(-RL/20)} +10^{(-3+RL/20)}) $ directivity of calibrator. return loss value of DUT. 0.01 dB
SWR:	Range: Accuracy: Resolution:	1.00 to 65.00 same as RL 0.01
Cable Loss:	Range: Resolution:	0.00 to 30.00 dB 0.01 dB
Measurement Accuracy:		>42 dB corrected directivity after mechanical calibration >38 dB corrected directivity after electronic calibration
Distance-to-Fault:	/ertical Range:	Return Loss: 0.00 to 60.00 dB SWR 1.00 to 65.00
Range:		(Number of data points - 1)x Resolution Number of data points=521,261, or 131
Resolution:		Resolution (meter)= $(1.5 \times 10^8) \times (Vp)/(f2-f1)Hz$ Where Vp is the cable's relative propagation velocity. where f2 is the stop frequency and f1 is start frequency.
Markers:		6
User storage: Internal user flash memory: Instrument setup storage: Trace data storage: Screen pictures storage:		up to 15 up to 200 traces 10 screens Support USB memory stick for instrument setup and trace data storage
General	Display:	7.2"640x480 transflective color LCD with adjustable backlight

Input and output ports:

RF Test Port: Type N,female, 50Ω

Maximum Input without Damage: +25 dBm, ±50 VDC

USB master:1 x A plugv1.1 protocolUSB slave:1 x B plugv1.1 protocol

Electromagnetic Compatibility:

IEC 61326-1:1997+A1: 1998/EN 61326-1:1997+A1:1998

CISPR 11:1990/EN 55011: 1991 Group 1 Class A

IEC 61000-4-2:1995+A1: 1998/EN 61000-4-2:1995(ESD 4kV CD,8kV AD) **IEC 61000-4-3:** 1995/EN 61000-4-3:1995(3V/m,80% AM)

 IEC 61000-4-4:
 1995/EN 61000-4-4:1995(EFT 0.5kV line-line,1kV line-earth)

 IEC 61000-4-5:
 1995/EN 61000-4-5:1995(Surge 0.5kV line-line,1kV line-earth)

 IEC 61000-4-6:
 1996/EN 61000-4-6:1996(3V,0.15~80 MHz,80% AM,power line)

IEC 61000-4-11: 1994/EN 61000-4-11:1994(Dips 1 cycle,100%)

Canada: ICES-001:1998
Australia/New Zealand: AS/NZS 2064.1

Safety:

IEC 61010-1: 2001/EN61010-1:2001, CSA C22.2 No.61010-1:2004, UL61010-1:2004

Temperature:

Operating: -10° C to 50° C, humidity 85% or less

Non-operating: -40°C to $+70^{\circ}\text{C}$ (Recommend the battery be stord separately below 0°C

and above +40°C for any prolonged non-operating storage period.)

Environmental: According to Agilent Environmental Test Manual class OE, except Temperature

Power Supply:

External DC Input: +11 to +25 volt dc, 40W min.

Internal battery: Rechargeable Lithium-ion battery. 4 hours operating time

Dimensions:

Size(w x h x d): 317mm x 207 mm x 69 mm (12.5 in x 8.1 in x 2.7 in)

Weight: Net weight: 2.6 kg (5.73 lbs)
Weight with battery: 2.9 kg (6.39 lbs)

Soft carrying case

N9330A handheld cable and antenna tester



Rechargeable battery



2

Phase-stable extension cable

Automotive 12V DC adaptor





T-combo' open/short/50 ohm load



Hard transit caf

Ordering Information

Model Description	Number	Connectors
N9330A	25 MHz to 4 GHz Handheld Cable and Antenna Tester	
	Accessories supplied as standard with the tester: Soft carrying case Rechargeable battery AC-DC adaptor with power cord USB cable Quick-start Tutorial Documentation CD (also includes a free PC software)	
Options		
201	Precision mechanical short/open/50 ohm load, DC to 4 GHz	N-type (male)
202	Precision mechanical short/open/50 ohm load, DC to 4 GHz	7/16 DIN (male)
203	Electronic calibrator	N-type (male)
301	Phase-stable extension cable 1.5 m	Type-N (male) to type-N (female)
302	Phase-stable extension cable 1.5 m	Type-N (male) to 7/16 DIN (female)
303	Connector adaptor	Type-N (male) to 7/16 DIN (female)
BAT	Spare battery pack	
1DC	Automotive 12V DC adaptor	
1TC	Hard transit case	
ADP ABA	Spare AC-DC adaptor Hard copy English User Guide	
AB2	Hard copy Chinese User Guide	
Warranty and service	Standard warranty is one year.	
R-51B-001-3C	1-year return-to-Agilent warranty extended to 3-years	
Calibration		
R-51B-001-3	Agilent calibration upfromt support plan, 3-year coverage	

Remove all doubt

Our repair and calibration services will get your equipment back to you, performing like new, when promised. You will get full value out of your Agilent equipment throughout

Your equipment will be serviced by Agilent-trained technicians using the latest factory calibration procedures, automated repair diagnostics and genuine parts. You will always have the utmost confidence in your measurements.

Agilent offers a wide range of additional expert test and measurement services for your equipment, including initial start-up assistance, onsite education and training, as well as design, system integration, and project management. For more information on repair and calibration services, go to

www. agilent.com/find/remove all doubt



Agilent Email Updates

www.agilent.com/find/emailupdates

Get the latest information on the products and applications you select.



www.agilent.com/find/open

Agilent Open simplifies the process of connecting and programming test systems to help engineers design, validate and manufacture electronic products. Agilent offers open connectivity for a broad range of system-ready instruments, open industry software, PCstandard I/O and global support, which are combined to more easily integrate test system development.

www.agilent.com

For more information on Agilent Technologies' products, applications or services, please contact your local Agilent office. The complete list is available at:

www.agilent.com/find/contactus

Phone or Fax

United States: (tel) 800 829 4444 (fax) 800 829 4433	Korea: (tel) (080) 769 0800 (fax) (080) 769 0900
Canada : (tel) 877 894 4414	Latin America: (tel) (305) 269 7500
(fax) 800 746 4866	Taiwan:
China:	(tel) 0800 047 866
(tel) 800 810 0189 (fax) 800 820 2816	(fax) 0800 286 331
	Other Asia Pacific
Europe: (tel) 31 20 547 2111	Countries: (tel) (65) 6375 8100

Product specifications and descriptions in this document subject to change without notice.

(fax) (65) 6755 0042

Revised: 11/08/06

Email: tm_ap@agilent.com

© Agilent Technologies, Inc. 2007 Printed in USA, December 01, 2007 5989-5522FN



Japan:

(tel) (81) 426 56 7832

(fax) (81) 426 56 7840